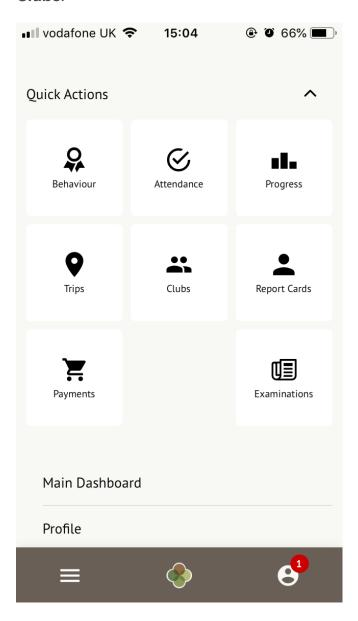
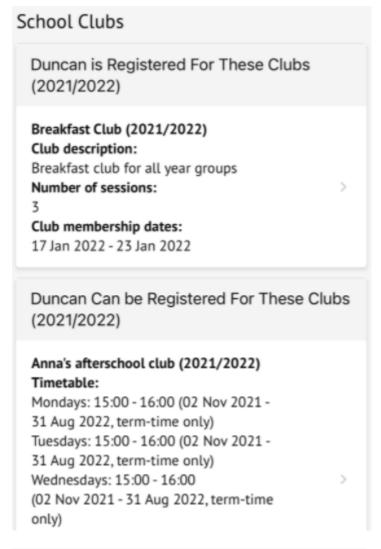
## Signing my child up for a Club on the Parent Portal or Arbor App

To sign up for a club, click the menu icon at the bottom left of your screen. **Select Clubs**.



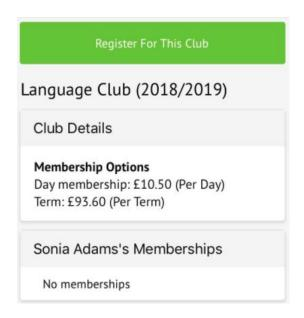
You can then see a list of any clubs the child is currently a member of and any clubs that are currently open for them to join. At the bottom of the page, you'll also see any past clubs from previous years that your child was registered for in case you need to finish paying for them.

Click on the club to open up that club's information page.

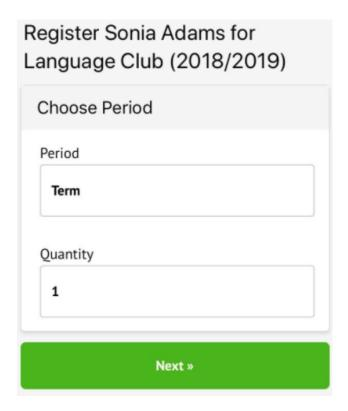




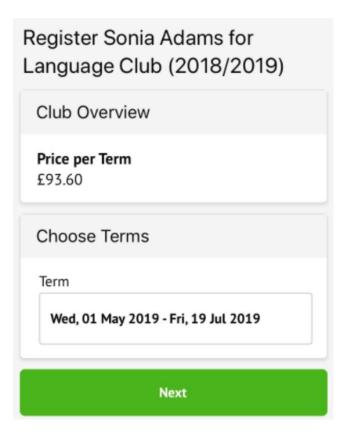
Click a club to access the *Club Overview*. Click **Register For This Club** to sign up.



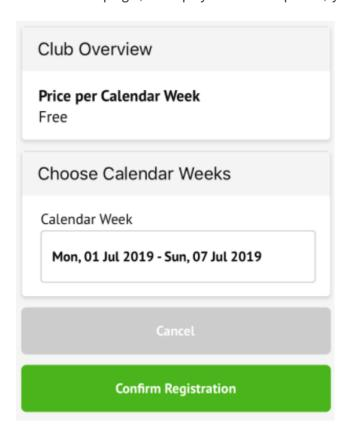
Next, select the period you would like to sign up for. This is dependent on what your school has set up, and may include a termly, weekly or daily package. Then click **Next**.



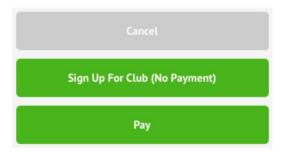
Select the period you would like to sign up for, then click **Next**.



On the next page, if no payment is required, you can simply sign up.



If no payment is required but you are allowed to give a contribution, you can select this option.



If it is a club you have to pay for, you can input your card details to pay for the club.